2021-22 Texas Academic Performance Report (TAPR)

District Name: GALENA PARK ISD

Campus Name: NORTH SHORE SENIOR HIGH

Campus Number: 101910003

2022 Accountability Rating: B

Distinction Designations:

Academic Achievement in Mathematics


Academic Achievement in Science

Academic Achievement in Social Studies

Top 25 Percent: Comparative Academic Growth

Top 25 Percent: Comparative Closing the Gaps

Postsecondary Readiness



Texas Education Agency 2021-22 STAAR Performance (TAPR) NORTH SHORE SENIOR HIGH (101910003) - GALENA PARK ISD - HARRIS COUNTY

School Year	State Distric	t Campus:	African American	Hispanic	White	American Indian	Asian	Pacific Islander	Two or More Races	Special Ed (Current)	Special Ed (Former)	Continu- ously Enrolled	Non- Continu- ously Enrolled	Econ Disadv	EB €EL (Current
Year	State Distric	t Campus	American	Hispanic	White	Indian	Asian	Islander	Races	(Current)	(Former)	Enrolled	Enrolled	Disadv	

Texas Education Agency 2021-22 STAAR Performance (TAPR) NORTH SHORE SENIOR HIGH (101910003) - GALENA PARK ISD - HARRIS COUNTY

	School Year		District	Campus	African American	Hispanic		American Indian		Pacific Islander		Special Ed (Current)	Ed	Continu- ously Enrolled	ously	Econ Disadv	EB EL (Current & Monitored)
At Approaches Grade Level or Above	2022	89%	88%	86%	88%	84%	92%	*	92%	-	90%	61%	100%	88%	79%	85%	70%
	2021	88%	82%	80%	77%	80%	95%	-	100%	*	*	54%	38%	83%	72%	79%	63%
At Meets Grade Level or Above	2022	68%	60%	55%	57%	54%	75%	*	85%	-	60%	22%	44%	58%	44%	52%	30%
	2021	69%	56%	53%	46%	54%	82%	-	100%	*	*	29%	38%	56%	42%	51%	31%
At Masters Grade Level	2022	42%	31%	26%	27%	25%	33%	*	54%	-	40%	14%	33%	28%	20%	25%	11%
	2021	43%	27%	26%	20%	27%	42%	-	67%	*	*	15%	13%	28%	18%	24%	13%
SAT/ACT All Subjects																	
At Approaches Grade Level or Above	2022	92%	93%	91%	88%	92%	100%	-	100%	-	-	*	-	94%	76%	89%	*
	2021	95%	87%	87%	82%	86%	100%	-	100%	-	*	-	-	86%	100%	87%	*
At Meets Grade Level or Above	2022	64%	33%	31%	19%	32%	38%	-	83%	-	-	*	-	34%	8%	28%	*
	2021	69%	27%	29%	24%	29%	11%	-	67%	-	*	-	-	29%	11%	29%	*
At Masters Grade Level	2022	13%	2%	3%	0%	2%	13%	-	17%	-	-	*	-	3%	0%	2%	*
	2021	14%	2%	3%	0%	2%	0%	-	33%	-	*	-	-	3%	0%	2%	*

All Grades All Subjects

At Approaches Grade Level or Above

Texas Education Agency 2021-22 STAAR Performance (TAPR) NORTH SHORE SENIOR HIGH (101910003) - GALENA PARK ISD - HARRIS COUNTY


	School Year		District	Campus	African American	Hispanic	White	American Indian	Pacific Islander	More	Ed	ously	ously	Econ	EB €EL (Current & Monitored)
At Meets Grade Level or Above	2022	42%	45%	52%	50%	53%									

Texas Education Agency 2021-22 Progress (TAPR)



Texas Education Agency 2021-22 STAAR Participation (TAPR) NORTH SHORE SENIOR HIGH (101910003) - GALENA PARK ISD - HARRIS COUNTY

										Two or	Special	Special	Continu-			EB €EL (Current
	Stato	District	Campus	African	Licoppie	\\/hito	American	Acian	Pacific	More	Ed (Current)	Ed (Former)	ously	ously	Econ	& Monitored)
	State	DISTITICE	Campus	American			R Participat		isianuei	Races	(Current)	(FUITHEI)	Ellionea	Enroned	DISauv	Morniorea)
					2022		Grades)	1011								
All Tests																
Assessment Participant	99%	99%	98%	98%	98%	99%	100%	98%	*	96%	98%	98%	99%	96%	98%	99%
Included in Accountability	93%	93%	89%	91%	88%	95%	100%	96%	*	89%	84%	86%	93%	78%	90%	83%
Not Included in Accountability: Mobile	5%	4%	4%	7%	3%	4%	0%	0%	*	7%	6%	12%	1%	10%	3%	2%
Not Included in Accountability: Other Exclusions	1%	2%	5%	0%	7%	0%	0%	2%	*	0%	8%	0%	4%	8%	6%	13%
Not Tested	1%	1%	2%	2%	2%	1%	0%	2%	*	4%	2%	2%	1%	4%	2%	1%
Absent	1%	1%	2%	2%	2%	1%	0%	0%	*	4%	2%	2%	1%	4%	2%	1%
Other	0%	0%	0%	0%	0%	0%	0%	2%	*	0%	0%	0%	0%	0%	0%	0%
Reading																
Assessment Participant	99%	99%	98%	98%	98%	99%	*	100%	*	95%	98%	95%	99%	96%	98%	99%
Included in Accountability	92%	92%	85%	91%	83%	97%	*	95%	*	84%	76%	82%	89%	75%	86%	75%
Not Included in Accountability: Mobile	5%	4%	4%	6%	3%	2%	*	0%	*	11%	6%	14%	1%	10%	2%	2%
Not Included in Accountability: Other Exclusions	2%	4%	10%	0%	13%	0%	*	5%	*	0%	16%	0%	9%	11%	10%	23%
Not Tested	1%	1%	2%	2%	2%	1%	*	0%	*	5%	2%	5%	1%	4%	2%	1%
Absent	1%	1%	2%	2%	2%	1%	*	0%	*	5%	2%	5%	1%	4%	2%	1%
Other	0%	0%	0%	0%	0%	0%	*	0%	*	0%	0%	0%	0%	0%	0%	0%
Mathematics																
Assessment Participant	99%	99%	97%	96%	97%	98%	-	90%	-	100%	98%	100%	98%	96%	97%	98%
Included in Accountability	93%	94%	91%	88%	92%	91%	-	90%	-	86%	91%	89%	96%	80%	92%	93%
Not Included in Accountability: Mobile	5%	4%	5%	9%	3%	7%	-	0%	-	14%	6%	11%	2%	13%	4%	3%
Not Included in Accountability: Other Exclusions	1%	1%	1%	0%	1%	0%	-	0%	-	0%	1%	0%	0%	3%	1%	2%
Not Tested	1%	1%	3%	4%	3%	2%	-	10%	-	0%	2%	0%	3%	4%	3%	2%
Absent	1%	0%	2%	2%	2%	0%	-	0%	-	0%	2%	0%	1%	4%	2%	2%
© Maner																



Texas Education Agency 2021-22 Attendance, Graduation, and Dropout Rates (TAPR) NORTH SHORE SENIOR HIGH (101910003) - GALENA PARK ISD - HARRIS COUNTY

	State	District	Campus	African American	Hispanic		American Indian	Asian	Pacific Islander		Special	Econ Disadv	EB/EL
Attendance Rate													
2020-21	95.0%	96.7%	95.8%	95.8%	95.8%	94.3%	94.7%	99.1%	*	94.2%	94.2%	95.5%	95.1%
2019-20	98.3%	98.4%	97.5%	97.5%	97.5%	97.1%	95.0%	99.5%	*	98.1%	96.5%	97.4%	97.5%
Chronic Absenteeism													
2020-21	15.0%	9.5%	13.8%	13.2%	13.7%	19.9%	15.4%	3.7%	*	27.8%	20.8%	14.2%	16.4%
2019-20	6.7%	4.8%	9.8%	9.8%	9.8%	11.7%	23.1%	0.0%	*	6.1%	16.6%	10.0%	9.7%
Annual Dropout Rate (Gr 7-8)												
2020-21	0.9%	0.5%	-	-	-	-	-	-	-	-		-	-
2019-20	0.5%	0.3%	-	-	-	-	-	-					

Texas Education Agency 2021-22 Attendance, Graduation, and Dropout Rates (TAPR) NORTH SHORE SENIOR HIGH (101910003) - GALENA PARK ISD - HARRIS COUNTY

	State	District	Campus	African American	Hispanic		American Indian	Asian	Pacific Islander		Special	Econ Disadv	EB/EL
Graduates, TxCHSE, and Continuers	93.8%	93.8%	92.7%	93.9%	92.6%	86.0%	80.0%	100.0%	-	100.0%	90.7%	92.5%	82.4%
Class of 2019													
Graduated	92.0%	92.7%	92.2%	95.1%	91.1%	93.3%	*	100.0%	-	100.0%	87.4%	92.6%	82.3%
Received TxCHSE	0.5%	0.0%0.1%	0.1%	0.0%	0.1%	0.0%	*	0.0%	-	0.0%	0.0%	0.1%	

Texas Education Agency 2021-22 Attendance, Graduation, and Dropout Rates (TAPR) NORTH SHORE SENIOR HIGH (101910003) - GALENA PARK ISD - HARRIS COUNTY

	State	District	Campus	African American	Hispanic	White	American Indian	Asian	Pacific Islander	Two or More Races	Special Ed	Econ Disadv	EB/EL
Class of 2020			79.0%		78.4%								

Texas Education Agency 2021-22 Graduation Profile (TAPR) NORTH SHORE SENIOR HIGH (101910003) - GALENA PARK ISD - HARRIS COUNTY

		Campus Percent		State Count
Graduates (2020-21 Annual Gradu		rerecint	Count	Oddiit
Total Graduates	1,117	100.0%	1,680	358,842
By Ethnicity:				
African American	276	24.7%	301	44,018
Hispanic	779	69.7%	1,296	183,306
White	36	3.2%	52	103,898
American Indian	2	0.2%	5	1,195
Asian	17	1.5%	18	18,030
Pacific Islander	0	0.0%	0	553
Two or More Races	7	0.6%	8	7,842
By Graduation Type:				
Minimum H.S. Program	5	0.4%	10	934
Recommended H.S. Program/Distinguished Achievement Program	1	0.1%	1	729
Foundation H.S. Program (No Endorsement)	114	10.2%	173	56,281
Four action H.S. Program (Endorsement)	78			

Texas Education Agency 2021-22 College, Career, and Military Readiness (CCMR) (TAPR) NORTH SHORE SENIOR HIGH (101910003) - GALENA PARK ISD - HARRIS COUNTY

Academic	Ctoto	District	Camanua	African	Lliomomio		American	Asian	Pacific	Two or More	Special Ed	Econ	EB/EL
Year	State	DISTITICT	Campus	American		White	Indian nd Military	Asian	Islander	Races	Eu	Disadv	ED/EL
							nt Achieve						
College, Ca	areer, or	Military R	eady (Ani	nual Gradu				,					
2020-21	65.2%	81.3%	83.2%	78.6%	84.5%	83.3%	*	100.0%	-	71.4%	86.0%	81.9%	77.9%
2019-20	63.0%	78.0%	74.6%	73.7%	74.9%	78.4%	*	87.5%	-	62.5%	74.7%	75.1%	67.8%
						College Gradu							
College Re	ady (Anr	nual Grad	uates)										
2020-21	52.7%	70.4%	72.9%	64.5%	75.6%	69.4%	*	100.0%	-	57.1%	22.3%	71.2%	66.3%
2019-20	53.4%	62.0%	57.8%	55.0%	58.2%	64.9%	*	87.5%	-	50.0%	8.4%	56.6%	47.1%
TSI Criteria	a Gradua	tes in Eng	glish Lang	juage Arts	(Annual C	Graduates	5)						
2020-21	56.1%	83.2%	85.8%	85.9%	86.1%	75.0%	*	100.0%	-	57.1%	62.8%	86.3%	85.5%
2019-20	59.7%	51.6%	46.5%	49.6%	44.5%	59.5%	*	87.5%	-	50.0%	8.4%	45.4%	33.1%
TSI Criteria	a Gradua	tes in Mat	thematics	(Annual G	raduates)								
2020-21	45.7%	63.6%	68.8%	58.3%	71.9%	66.7%	*	100.0%	-	71.4%	24.0%	67.9%	66.3%
2019-20	47.9%	64.1%	62.7%	59.2%	63.3%	73.0%	*	87.5%	-	62.5%	11.6%	62.2%	51.2%
TSI Criteria	a Gradua	tes in Bot	h Subject	s (Annual	Graduates	s)							
2020-21	40.4%	57.1%	63.4%	52.9%	66.4%	63.9%	*	100.0%	-	57.1%	21.5%	62.9%	62.8%
2019-20	43.2%	41.7%	40.3%	42.0%	38.7%	51.4%	*	87.5%	-	50.0%	6.3%	39.8%	28.9%
AP / IB Met	t Criteria	in Any Su	ubject (An	nual Gradi	uates)								
2020-21	21.3%	12.4%	11.2%	3.3%	13.0%	11.1%	*	52.9%	-	28.6%	0.8%	11.4%	7.6%
2019-20	21.1%	14.0%	12.8%	3.8%	15.6%	16.2%	*	37.5%	-	0.0%	1.1%	11.9%	19.8%
Associate	Degree (Annual G	raduates)										
2020-21	2.6%	2.1%	0.8%	0.4%	0.9%	0.0%	*	5.9%	-	0.0%	0.0%	0.8%	0.0%
2019-20	2.1%	1.7%	0.8%	0.4%	0.9%	0.0%	*	12.5%	-	0.0%	0.0%	0.6%	0.0%
Dual Cours	se Credit	s in Any											

Texas Education Agency 2021-22 College, Career, and Military Readiness (CCMR) (TAPR) NORTH SHORE SENIOR HIGH (101910003) - GALENA PARK ISD - HARRIS COUNTY

Academic Year	State	District	Campus	African American	Hispanic	White	American Indian	Asian	Pacific Islander	Two or More Races	Special Ed	Econ Disadv	EB/EL
2020-21	18.4%	23.8%	22.7%	17.8%	25.5%	8.3%	*	17.6%	-	0.0%	8.3%	22.8%	14.5%
2019-20	13.2%	27.1%	28.9%	24.0%	31.3%	16.2%	*	37.5%	-	12.5%	16.8%	30.3%	17.4%
Graduates	with Lev	el I or Lev	el II Certi	ficate (Anr	nual Gradi	uates)							
2020-21	0.7%	3.5%	0.6%	0.0%	0.8%	0.0%	*	5.9%	-	0.0%	0.8%	0.6%	0.6%
2019-20	0.7%	3.4%	0.4%	0.8%	0.3%	0.0%	*	0.0%	-	0.0%	0.0%	0.3%	0.0%
Graduate v	vith Com	pleted IEF	and Wor	kforce Rea	adiness (A	nnual Gr	aduates)						
2020-21	2.4%	2.6%	3.0%	2.9%	2.6%	11.1%	*	0.0%	-	14.3%	28.1%	3.3%	5.2%
2019-20	2.4%	1.8%	1.9%	3.4%	1.4%	2.7%	*	0.0%	-	0.0%	22.1%	1.9%	3.3%
Graduates	Under ar	n Advance	ed Diplom	na Plan and	l Identified	d as a Cui	rrent Speci	ial Educa	tion Stud	ent (Annu	al Gradua	ates)	
2020-21	4.4%	6.6%	7.7%	12.7%	6.0%	8.3%	*	5.9%	-	0.0%	71.1%	8.0%	14.0%
2019-20	3.7%	4.8%	5.1%	8.4%	4.1%	5.4%	*	0.0%	-	0.0%	58.9%	5.7%	9.1%

Texas Education Agency 2021-22 CCMR-Related Indicators (TAPR) NORTH SHORE SENIOR HIGH (101910003) - GALENA PARK ISD - HARRIS COUNTY

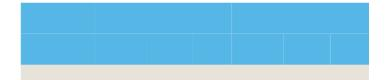
	Academic Year		District	Campus	African American	Hispanic		American Indian		Pacific Islander		Econ Disadv	
TSIA Results (Graduates >= Criteri	TSIA Results (Graduates >= Criterion) (Annual Graduates)												
Reading	2020-21	25.9%	30.6%	29.5%									

Texas Education Agency 2021-22 Student Information (TAPR) NORTH SHORE SENIOR HIGH (101910003) - GALENA PARK ISD - HARRIS COUNTY

	Mem	Membership		ollment	
	Campus		Campus		
Student Information	Count Perce 1.	000 1.000 RG 0.14	w D d 1 J 1 j 0.0	00 0.000 0.000 rg 0	.000 0.000 0.000 RG 0.14 w

		٠,٠	٠	٠.٠.٠		JJ	J J	J.J.
	58	1.3%	0.9%	1.1%	58	1.3%	0.9%	1.1%
	101	2.2%	2.6%	2.0%	102	2.3%	2.6%	2.0%
	9	0.2%	0.2%	0.3%	9	0.2%	0.2%	0.3%
	4,518	100.0%	100.0%	64.3%	4,528	100.0%	100.0%	64.3%
	6	0.1%	0.4%	3.3%	6	0.1%	0.4%	3.3%
At-Risk	2,928	64.8%	74.2%	53.5%	2,937	64.9%	74.1%	53.5%
Students by Instructional Program:								
Bilingual/ESL Education	1,114	24.7%	39.0%	21.9%	1,117	24.7%	39.0%	21.8%
Gifted and Talented Education	279	6.2%	6.7%	8.0%	279	6.2%	6.7%	8.0%
Special Education	484	10 7%	11 1%	11 6%				
	•							

Texas Education Agency 2021-22 Student Information (TAPR)



Texas Education Agency 2021-22 Staff Information (TAPR) NORTH SHORE SENIOR HIGH (101910003) - GALENA PARK ISD - HARRIS COUNTY

	Campus	S		
Staff Information	Count/Average	Percent	District	State
Total Staff	374.8	100.0%	100.0%	100.0%
Professional Staff:	342.7	91.5%	60.5%	64.1%
Teachers	283.1	75.5%	43.4%	49.3%
Professional Support	35.3	9.4%	12.6%	10.7%
Campus Administration (School Leadership)	24.4	6.5%	2.8%	2.9%
Educational Aides:	32.0	8.5%	7.9%	11.1%
Librarians and Counselors (Headcount):				
Full-time Librarians	1.0	n/a	19.0	4,194.0
Part-time Librarians	1.0			
Full-time Counselors				

Texas Education Agency 2021-22 Staff Information (TAPR) NORTH SHORE SENIOR HIGH (101910003) - GALENA PARK ISD - HARRIS COUNTY

	Campu	Campus		
Staff Information	Count/Average	Percent	District	State
Over 30 Years Experience	6.0	2.1%	2.6%	2.9%
Number of Students per Teacher	16.0	n/a	15.3	14.6

Staff Information	Campus	District	State
Experience of Campus Leadership:			
Average Years Experience of Principals	9.3	8.2	6.3
Average Years Experience of Principals with District	7.0		

Texas Education Agency 2021-22 Staff Information (TAPR) NORTH SHORE SENIOR HIGH (101910003) - GALENA PARK ISD - HARRIS COUNTY

	Carr	npus		
Program Information	Count	Percent	District	State
Special Education	16.9	6.0%	8.2%	9.6%
Other	0.0	0.0%	1.1%	3.5%

- Indicates there are no students in the group.
- * Indicates results are masked due to small numbers to protect student confidentiality.
- ** When only one student disability or assessment group is masked, then the second smallest student disability or assessment group is masked regardless of size.

 n/a Indicates data reporting is not applicable for this group.
- ? Indicates that the data for this item were statistically improbable or were reported outside a reasonable range.

Link to: PEIMS Financial Standard Reports 2020-21 Financial Actual Report